### » PRODUCT BROCHURE





### **SPZ-FAMILY**

FLATBED SEMI-TRAILERS

000

# TOO LONG DOES NOT EXIST FLATBED SEMI-TRAILERS

Transporting heavy-duty and longer goods – irrespective of whether the load is crane ballast, crane jibs, trusses or components for wind energy plants, our flatbed semi-trailers are varied and suitable for anything. Equipped with up to five extension stages and a loading length of well over 70 m, our flatbed semi-trailer can adapt perfectly to any load. This provides you with the greatest possible flexibility in your operation planning and enables you to react appropriately to any challenge.



### PREPARED FOR EVERYTHING

06

With a loading deck length of over 55 m, Goldhofer is well prepared for any transportation task. Optionally available with hydraulic axle suspension, our flatbed semi-trailers with air suspension are designed for transporting extreme long loads over the road. Even if it gets tight, these trailers are convincing with their excellent maneuverability. These trailers are available with a offset gooseneck for an ever lower loading deck height and they give you an optimal utilization of your tractor fleet.



SPZ-GP

### FOR EXTREME APPLICATIONS

08

When longer loads have to go offroad, a conventional flatbed semi-trailer is often out of its depth, – not the case with our pendular axle vehicles. With an axle stroke of 600 mm and a steering angle of  $60^{\circ}$ , even the narrowest passages and difficult obstacles are no longer a challenge.



»VENTUM«

### WELL OVER 70 METERS?

10


Today's loads are getting longer and heavier. The wind power industry, in particular, is developing ever longer rotor blades which continue to push vehicles to their limits – but not with the »VENTUM«. Equipped with five extension stages and the capability to take on loads of well over 70 m, they are well prepared for the future.



CONTENTS 03

## MOVING LONGER LOADS AND STILL REMAINING MANEUVERABLE

Our flatbed semi-trailers impress with maneuverability in action – no matter how long the load is and what challenges await you on the route. Irrespective of whether concrete beams or steel girders, boilers or wind blades, you can always rely on our vehicles.








04 TRANSPORT TECHNOLOGY


### **TURNTABLE**

Our flatbed semi-trailer with turntable impresses with its robust steering system: The hydraulic dual-circuit steering system ensures that safe operation is maintained even when one steering circuit fails.

With a steering angle of 48° and axle stroke

With a steering angle of 48° and axle stroke of up to 300 mm, even narrow spots can be handled effortlessly.





### PENDULAR AXLE STEERING

If the highest possible performance is required, then the pendular axle takes up the challenge: With a maximum steering angle of 60° and an axle stroke of 600 mm, these flatbed semi-trailers are extremely flexible even when transport has to travel along offroad routes.



### LONG LOADS OF ANY KIND

Not only in the field of wind energy, but also in other areas where long loads pose a challenge in daily transport, our flatbed semi-trailers are always ready for the task at hand. If flexibility and high robustness are what is required, then you can always rely on us.

MISSION 05



### SPZ-L | SPZ-H SPZ-GL PREPARED FOR EVERYTHING



**SOLUTION** 

CONCEPT





### **YOUR BENEFITS**

- Up to 3 extension stages
- Various loading heights
- Optimized loading area for every utilization

### **TECHNICAL FEATURES**

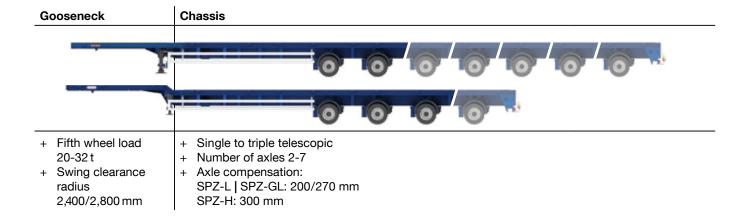
+ Axle load (depending on countryrelated regulations) (technical)

10 t at 80 km/h 12 t at 80 km/h 1,280-1,680 mm

- Loading height Axle compensation
  - 200 mm/270 mm/300 mm
- Tires [1]

- 245/70 R 17,5
- Vehicle width
- 2,480 mm/2,550 mm
- Axle spacing

1,810 mm



### **MAXIMUM FLEXIBILITY**

Our flatbed semi-trailer always demonstrates its complete performance capability, not just when transporting wind energy components.









# **SPZ-GP**FOR EXTREME APPLICATIONS







### YOUR BENEFITS

- Sophisticated accessories for wind blades
- Mentle wind blade transport solution
- Rail system for shortening the loading area in loaded condition
- Simplified driving through tight positions
- ✓ Axle stroke of 600 mm
- Steering angle up to 60°
- All-in-one solution for road transport and offroad transport

### TECHNICAL FEATURES

- Axle load
   (depending on countryrelated regulations)
   (technical)
- + Loading height
- + Axle compensation
- + Tires
- + Vehicle width
- + Axle spacing

12 t at 80 km/h 12 t at 80 km/h

1,180 mm 600 mm

245/70 R 17,5

2,550 mm

1,510 mm

Gooseneck	Loading area
<u> </u>	
+ Fifth wheel load 26 t + Swing clearance radius 2,400 mm/2,800 mm	+ Extendability 3-fold + Number of axles 3

### **EFFICIENT**

The large axle compensation of 600 mm is a particular advantage for offroad area applications.



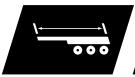


SPZ-GP 09



# »VENTUM« WELL OVER 70 METERS? NO PROBLEM HERE!






NO CO-DRIVER REQUIRED WHEN DRIVING EMPTY



SIMPLIFIED PASSAGE THROUGH TIGHT POSITIONS



SIMPLE OPERATION WITH 
»SMARTCONTROL«



10 TRANSPORT TECHNOLOGY



### YOUR BENEFITS

- ✓ 5-times extendable
- Suitable for 5-axle tractor unit
- Ready for transporting the longest wind blades
- Enormous lift in gooseneck and in the chassis
- Simplified passage through tight positions such as tunnels or roundabouts without any conversion work
- Adjustable steering
- No co-driver required when driving as empty

### TECHNICAL FEATURES

- Axle load
   (depending on countryrelated regulations)
   (technical)
- Loading heightAxle compensation
- + Tires
- + Vehicle width
- + Axle spacing

12 t at 80 km/h 12 t at 80 km/h

1,240 mm

600 mm 70 R 17.5


245/70 R 17,5 2,750 mm

1,810 mm

Gooseneck	Telescopic tubes	Loading area
+ Fifth wheel load 33,5 t + Swing clearance radius 3,400 mm	+ 5-times extendable	+ Number of axles 3-4

### SIMPLE OPERATION

The standard equipment with Goldhofer »Smart-Control« enables the operation of many functions of a semi-trailer vehicle at the push of a button, from starting up the traction unit to the electronic tracking aid and up to, and including, saving and adjustment of different driving heights.







### **EVEN BETTER WITH »BLADEX«**

The intelligent »BLADEX« scissors lift system is a high-performance supplement for our pendular axle flatbed semi-trailer. Complex and expensive detours or route adjustments are now a thing of the past due to the rail-mounted system: Even tight curves and obstacles are not a challenge anymore for »BLADEX«. The scissors lift system, with a lift of 10 m, also sets new benchmarks with regards to flexibility: The length of the flatbed semi-trailer can be reduced when loaded, which enables it to ideally react to any situation and therefore relieves the load on the blade.

IN ACTION 12

# **SPZ-FAMILY**ACCESSORIES AND OPTIONS



### GENERAL

- GENERAL + Knorr "TIM"/Wabco "Smartboard"
- ACCESSORIES + Radio remote control
  - + Storage boxes under the loading platform
  - + Working lights
  - + Lift axle
  - + Dieselhydraulic power pack

### **GOOSENECK**

- + Spare wheel carrier
- + High front wall
- + Toolbox

### **LOADING AREA**

- + Stake pocket strip
- + Threaded bushes
- + Load-securing trestle
- + Twist locks
- + Rail system including sliding table
- + »BLADEX«

ACCESSORIES AND OPTIONS 13




### **SPZ-FAMILY**TECHNICAL DATA

-144
7.7
<b>3.</b>
.144.

### TECHNICAL DATA

	SPZ-L   SPZ-H SPZ-GL	SPZ-GP	SPZ-GP »VENTUM«
Axle load (Depending on coun-			
try-related regulations) (technical)	10 t at 80 km/h 12 t at 80 km/h	12 t at 80 km/h 12 t at 80 km/h	12 t at 80 km/h 12 t at 80 km/h
Fifth wheel load	20-32 t	26 t	33,5 t
Loading height	1,280-1,680 mm	1,180 mm	1,240 mm
Axle compensation	200 mm/270 mm 300 mm	600 mm	600 mm
Tires	245/70 R 17,5 [1]	245/70 R 17,5	245/70 R 17,5
Vehicle width	2,480 mm/2,550 mm	2,550 mm	2,750 mm
Swing clearance radius	2,400 mm/2,800 mm	2,400 mm/2,800 mm	3,400 mm
Extendability	Single to triple telescopic	3-times extendable	5-times extendable
Number of axles	2-7	3	3-4

 $$^{\rm [1]}$$  Optional tires: 295/60 R 22,5 | 385/65 R 22,5 | 425/65 R 22,5



### **GOLDHOFER AKTIENGESELLSCHAFT**

Donaustrasse 95, 87700 Memmingen/Germany Telephone: +49 8331 15-0, Fax: +49 8331 15-239 Web: www.goldhofer.com, E-Mail: info@goldhofer.com

### **GOLDHOFER INC. | FLITELINE, LLC**

7401 Riviera Boulevard, Miramar, FL 33023, USA Telephone: +1 954 433 5617, Fax: +1 954 433 5445 Web: www.goldhofer.com, E-Mail: info@goldhofer.com Web: www.flitelineusa.com, E-Mail: info@flitelineusa.com

#### SALES

Telephone Sales Europe: +49 8331 15-341 Telephone Sales International: +49 8331 15-342 E-Mail: sales-transporttechnology@goldhofer.com

### SERVICES AND SPARE PARTS

Telephone: +49 8331 15-400, Fax: +49 8331 15-247 Emergency Hotline: +49 172 837 61 65 E-Mail: service-transporttechnology@goldhofer.com

# Technical data in loaded vehicle condition reserve the right to make design alterations and changes in the sense of technical progress and on the basis of statutory regulations. We